
### THE WOODLAWN



**ELEVATION 3** 



#### Elevation 1

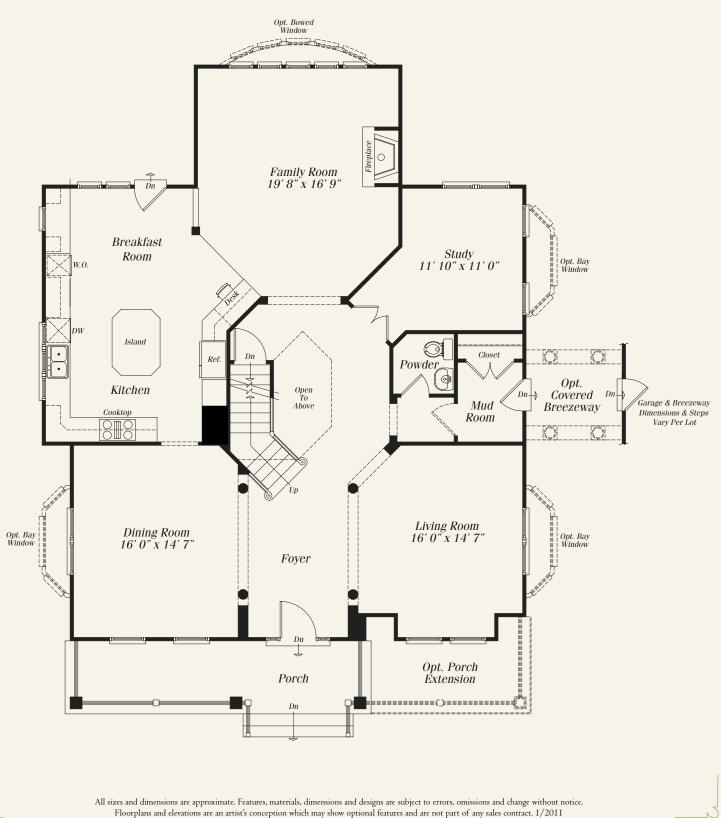
**ELEVATION 2** 

Victorian and Craftsman design cues hearkening back to the 1880's and 1890's epitomize The Woodlawn, with one exterior option including peaked gables and a turret-style wrap-around front porch. Inside, The Woodlawn can be as formal or as casual as you choose. Sweeping, open, light-filled spaces compose the main level, from a grand reception foyer with a dramatic staircase, flanked by formal living and dining rooms, to its spacious family room with an intriguing optional bowed wall of windows.

### Chestnut Lodge

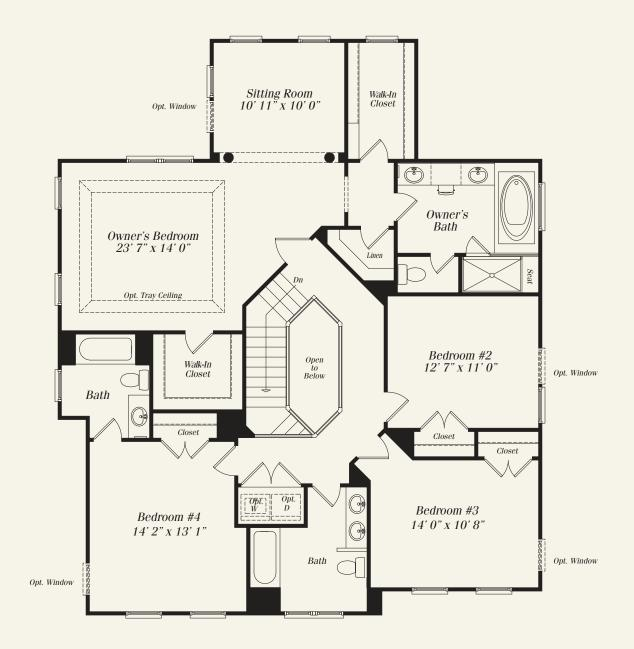
# The Woodlawn

### MAIN LEVEL



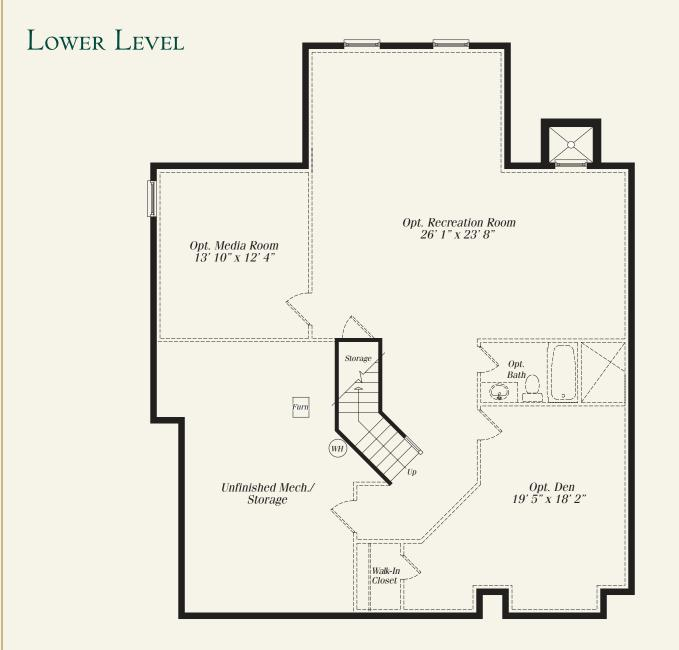
# The Woodlawn

#### UPPER LEVEL



All sizes and dimensions are approximate. Features, materials, dimensions and designs are subject to errors, omissions and change without notice. Floorplans and elevations are an artist's conception which may show optional features and are not part of any sales contract. I/2011

# The Woodlawn



### Chestnut Lodge



All sizes and dimensions are approximate. Features, materials, dimensions and designs are subject to errors, omissions and change without MHBR # 3552 notice. Floorplans and elevations are an artist's conception which may show optional features and are not part of any sales contract. 1/2011